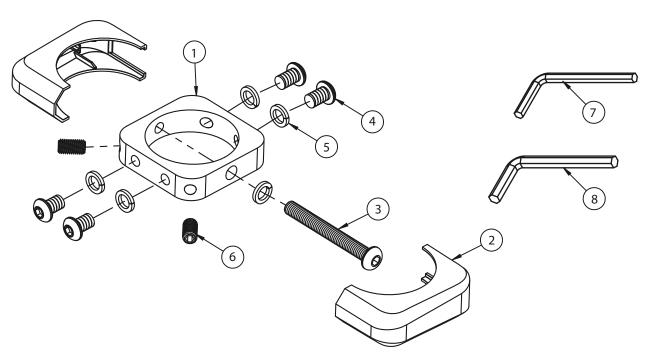




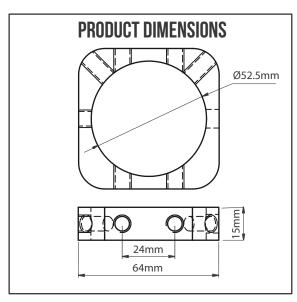
BT7052

Ø50MM ACCESSORY COLLAR FOR USE WITH BT7850 POLES

PARTS LIST



ITEM	DESCRIPTION	QTY
1	Ø50mm COLLAR	1
2	COLLAR COVER	2
3	M8 x 65mm HEX SCREW	1
4	M8 x 12mm HEX SCREW	4
5	M8 SPRING WASHER	5
6	M8 x 15mm GRUB SCREW	2
7	4AF HEX KEY	1
8	5AF HEX KEY	1





BT7052

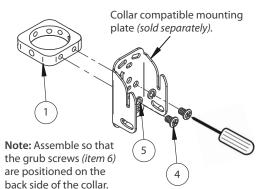
Ø50MM ACCESSORY COLLAR

INSTALLATION INSTRUCTIONS

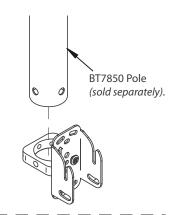


SYSTEM ~

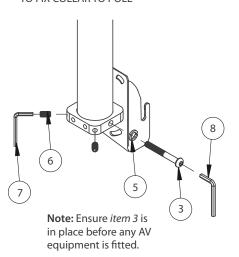
The BT7052 is compatible with the System 2 range of professional install products from B-Tech. 1. ATTACH THE COLLAR TO A COLLAR COMPATIBLE MOUNTING PLATE



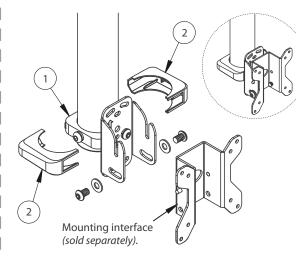
2. SLIDE COLLAR ONTO A Ø50MM POLE



3. TIGHTEN GRUB SCREWS (ITEM 6)
TO FIX COLLAR TO POLE

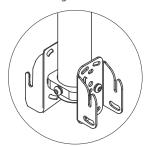


4. ADD COVERS AND MOUNTING INTERFACE



BACK-TO-BACK MOUNTING

2 extra pieces of *items 4 & 5* are included for back-to-back mounting on the collar.



Note: *Item 2* cannot be used when mounting items back-to-back

