

DS-K4H250S Single-Door Magnetic Lock

The magnetic lock is designed for wooden door, glass door, and steel door with the opening angle of 90°. The maximum thrust of the lock is 280 kg (617 Lbs). It can be used for controlling door opening/closing, and the indicator shows the door status. It supports signal output of door lock output status testing.

Available Model

DS-K4H250S

Key Feature

- The magnetic lock supports static linear thrust of 280 kg (617 Lbs)
- The power supply can be customized to be 12 VDC or 24 VDC, and the default voltage is 12 VDC
- It is equipped with internal voltage dependent resistor (MOV)
- It is applied to wooden door, glass door, metal door and fireproof door
- LED indicator displays the status of door lock
- Signal output of door lock status (NO\NC\COM)
- Anti-residual magnetism design
- Abrasion-proof materials
- The shell is made up of aldural and is hard anodizing electroplated
- No mechanical failure, and the magnetic lock works by electromagnetism force

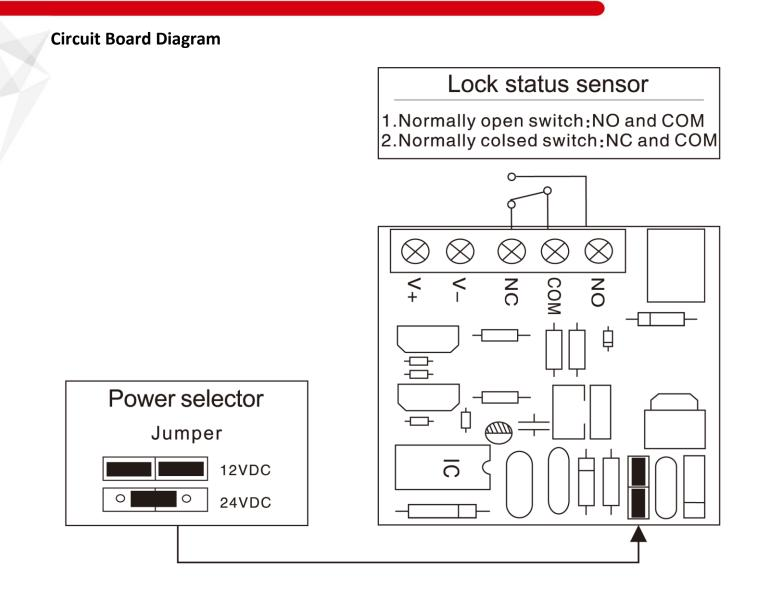




Specifications

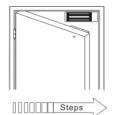
Model	DS-K4H250S
Dimension of lock body (L \times W \times H)	240 mm × 49 mm × 25.5 mm (9.45" × 1.93" × 1.00")
Dimension of armature plate $(L \times W \times H)$	180 mm × 38 mm × 11 mm (7.1" × 1.5" × 0.4")
Maximum thrust	280 kg (617 Lbs) linear thrust
Input voltage	12 VDC/24 VDC
Working current	12 V/500 mA, 24 V/250 mA
Signal Output	Dry contact signal output; Support Maximum power rate of 3A; NO
	output while locking and NC output while unlocking
LED indicator	Red: Door is unlocked
	Green: Door is locked
Suitable door	Wooden door, glass door, metal door, fireproof door
Working temperature	-10 °C to 55 °C (14 °F to 131 °F)
Working humidity	0 to 95% (relative humidity)
Shell	Hard anodizing electroplating operated
Lock body	Eco-friendly Zinc with electroplating operated
Armature plate	Eco-friendly Zinc with electroplating operated
Weight	2.1 kg (4.6 Lbs)

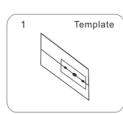




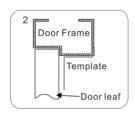


Installation

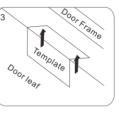




Fold the plate to 90 .



Close the door first, then place the upper side of template on door frame, while adjust the left side



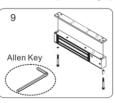
Mark screw positions of armature plate and magnetic lock on door leaf and door frame respectively.

next to the door leaf. Hollow Metal Door Wooden Door Metal Surface Door

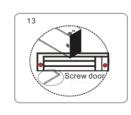


6.8mm for M8-1.25 thread

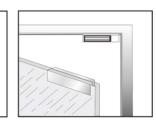
Inside:Drill a hole diameter is 8mm folding Outside: Diameter is 12.7mm the plastic straight pin

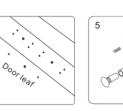


Use Allen key to remove the mounting plate from lock body.



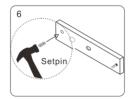
After all the appropriate procedures, the holding force can be maximized. Finally, fix the tamper screw.



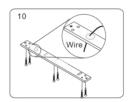


Drill holes based on the marked positions.

4



Strike the pin into the armature plate slightly (to avoid movement).



Fix the mounting plate on the door frame according to the holes drilled earlier. mounting plate.

Installation Instruction

Use Allen key to screw the lock body on the

Make a combination based

on the picture(add washer

accordingly). The rubber ring

must be added


11

Allen Key

Close the door to test holding force. The angle between armature plate and magnetic lock can be adjusted by adding

or reducing washers.





12 Wire

Drill a hole Make a combination based on the picture. 8

Inside: Diameter is 8mm Outside: Diameter is16mm

Drill a hole Inside: Diameter is 8mm

, 12.7mm





Place the rubber ring between armature plate and door leaf.



Distributed by

L

HIKVISION[®]

Headquarters

No.555 Qianmo Road, Binjiang District, Hangzhou 310051, China T +86-571-8807-5998 overseasbusiness@hikvision.com

Hikvision USA T +1-909-895-0400 sales.usa@hikvision.com

Hikvision Australia T +61-2-8599-4233 salesau@hikvision.com

Hikvision India T +91-22-28469900 sales@pramahikvision.com

Hikvision Canada T +1-866-200-6690 sales.canada@hikvision.com

Hikvision Thailand T +662-275-9949 sales.thailand@hikvision.com Hikvision Europe T +31-23-5542770 sales.eu@hikvision.com

Hikvision Italy T +39-0438-6902 info.it@hikvision.com

Hikvision Brazil T +55 11 3318-0050 Latam.support@hikvision.com

Hikvision Turkey T +90 (216)521 7070- 7074 sales.tr@hikvision.com

Hikvision Malaysia T +601-7652-2413 sales.my@hikvision.com Hikvision UK & Ireland T +01628-902140 sales.uk@hikvision.com

Hikvision South Africa Tel: +27 (10) 0351172 sale.africa@hikvision.com

Hikvision France T +33[0]1-85-330-450 info.fr@hikvision.com

Hikvision Kazakhstan T +7-727-9730667 nikia.panfilov@hikvision.ru

Hikvision Vietnam T +84-974270888 sales.vt@hikvision.com Hikvision UAE T +971-4-4432090 salesme@hikvision.com

Hikvision Singapore T +65-6684-4718 sg@hikvision.com

Hikvision Spain T +34-91-737-16-55 info.es@hikvision.com

Hikvision Tashkent T +99-87-1238-9438 uzb@hikvision.ru

Hikvision Hong Kong T +852-2151-1761 info.hk@hikvision.com Hikvision Russia T +7-495-669-67-99 saleru@hikvision.com

Hikvision Korea T +82-(0)31-731-8817 sales.korea@hikvision.com

Hikvision Poland T +48-22-460-01-50 info.pl@hikvision.com

Hikvision Indonesia T +62-21-2933759 Sales.Indonesia@hikvision.com

Hikvision Colombia sales.colombia@hikvision.com

© Hikvision Digital Technology Co., Ltd. 2019 | Data subject to change without notice |